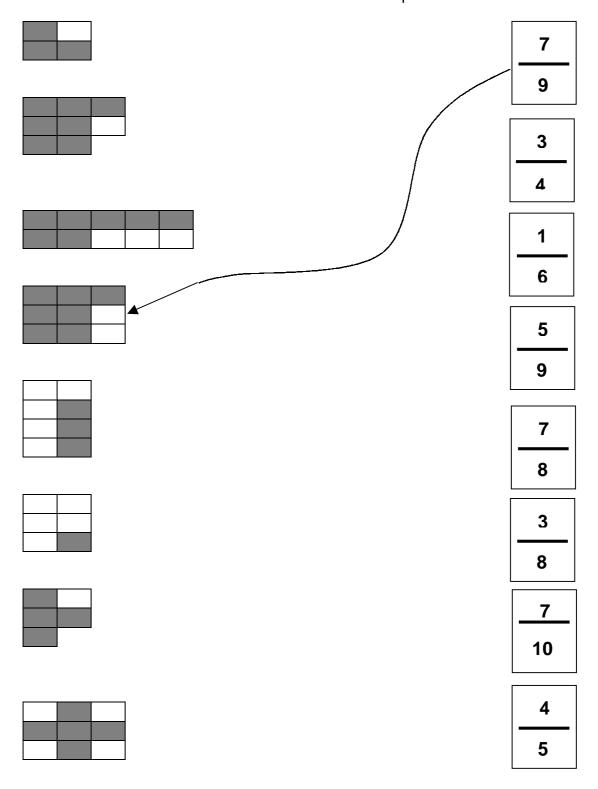
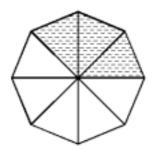
Fractions 1

Draw a line between the fraction and the correct shape.

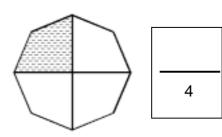


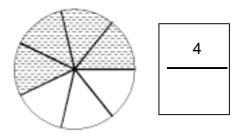
Fractions 2

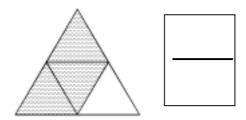
Work out the fractions of the shapes that are shaded.

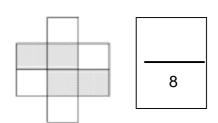


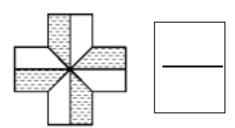


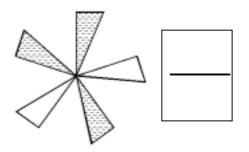








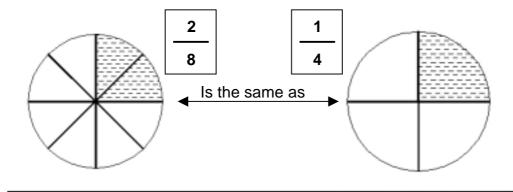


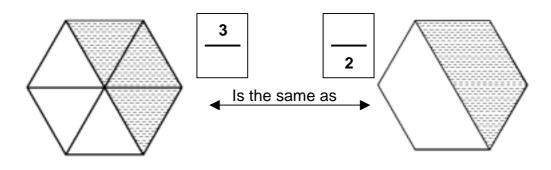


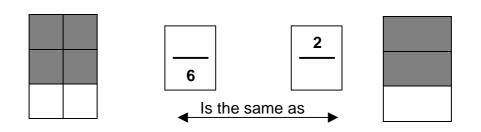
Name: _____

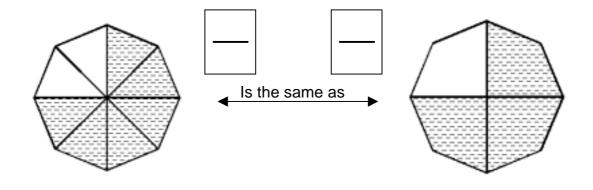
Fractions 3

Work out fractions that are the same.










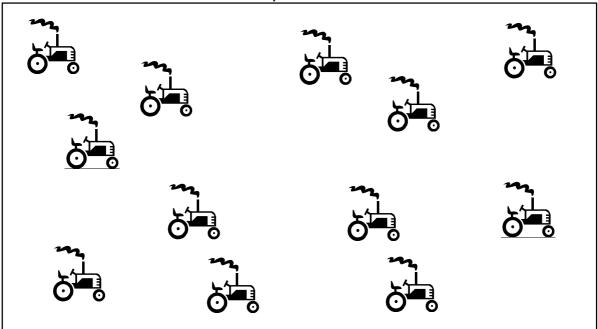
Name: _____

Fractions 4

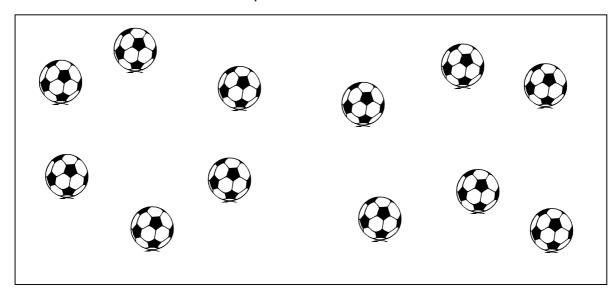
Divide this group of rabbits into quarters.



Divide this set of tractors into quarters



Divide this set of footballs into quarters



Name:


Fractions 5




Cut out the butterflies below and stick them onto the chart so that there are the same number of butterflies in each quarter.

Colour the butterflies in each quarter a different colour.


















Name: _____

Fractions 6



Cut out the pictures of flowers below and stick them onto the chart so that there are the same number of pictures in each quarter.

Colour the vases in each quarter a different colour.

